#110 Seed dispersal

The flowers produce seeds which can be **dispersed** by the **wind** or other **animals**, providing a means of **colonising new areas**.

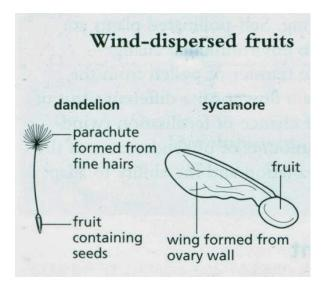


1. Wind-dispersed seeff Om 1051

- - ntain see 🖪 🔗 🕻 scially have a **parachute** or a **wing** to help them be carried away from the parent plant by the wind.
 - Examples: dandelion, sycamore

The **dandelion** fruit has a group of fine hairs called a pappus, which catches the wind and acts like a **parachute**. The fruit counterbalances the pappus.

The **sycamore** has a **wing** with a large surface area. When the fruit drops off the tree it spins, slowing down in descent. If caught by the wind the seed will be carried away from the parent plant, reducing competition for nutrients, water and light.



2. Growth

- due to an increase in cells, produced by mitosis.

- controlled by hormones (in animals) and growth substance like auxins (in plants).

Dry mass

- Often used as a measure of growth, because wet mass varies from day to day (e.g. plant will take up more water on a wet day than on a dry day, but the water does not all become part of the biomass – living material of the plant).
- Obtained by drying out the organism in an oven (killing it).
- Many individual have to be germinated at the same time and grown in the same conditions.
- Samples are dried at various times during the growth period.

om Notesale. CO. om 16 of 51 50 45 Previe^v 10 0 10 30 40 20 time/days

 $-\downarrow$ slightly when the seed germinates, at day 2 (some of the stores in the cotyledon are being used in respiration).

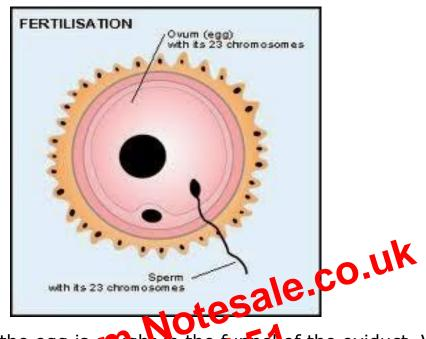
- \uparrow when the plumule stars to photosynthesise, and foliage leaves form to continue the process.

 $-\downarrow$ at the end of the growth period (loss of seeds and fruits; leaves die).

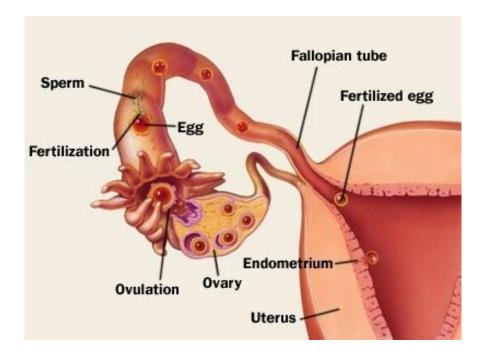
Example: Changes of dry mass during the growth of a plant from acceed.

#115 Formation of the fetus - fertilisation, implantation

After sexual intercourse, sperms swim through the cervix and the uterus into the oviducts, where they meet an egg. One **sperm** may **fertilise** the **egg** to produce a **zygote**.



After ovulation, the egg is call the furnel of the oviduct. Very slowly, the egg travels towards the uterus. If the egg is not fertilised by a sperm within 82.4 nours after ovulation, it will die. By this time, it has only raceful a short way along the oviduct. So a sperm must reach an egg while it is quite near the top of the oviduct if fertilization is to be successful.



- **1. Sexual intercourse** involves inserting the erect penis into the vagina.
 - When stimulated, spongy tissue in the penis filled with blood and becomes erect.
 - At the climax, semen is ejaculated from the penis into the neck of the vagina.
 - Muscles in the wall of the sperm duct help to propel the semen forward
 - The sperms with their tails swim from the vagina, through the cervix and uterus, into an oviduct.

2. Fertilisation happens in the oviduct

- ovum/egg pass down in oviduct
- a single **sperm penetrates the membrane of ovum** by secreting a protease enzyme; only the head of the sperm goes in, the tail is left outside.



Credit: Web MD

- the sperm nucleus and the egg nucleus fuse to form a diploid zygote
 = fertilization
- sperm can remain active in the oviduct for at least 2 days and the ovum may take a day to pass from the ovary to the uterus, so there is a fertile period of 3 to 4 days around ovulation when fertilization can happen.

3. The zygote implants in the uterus wall

 the zygote moves slowly down the oviduct. As it goes, it divides by mitosis.



Prevents mixing

This is really important because the fetus and mother may have different blood groups - any mixing could result in **blood clotting**, which could be fatal to both mother and fetus.

3. An amnion protects the fetus

The fetus is surrounded by a strong membrane, called amnion. Inside the amnion is a liquid called amniotic fluid.

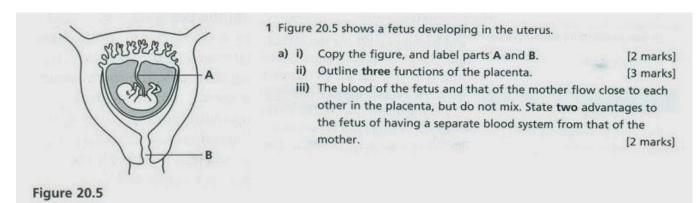


The fetus in the amniotic sac. Credit: preventdisease.com

Amniotic sac: membrane from embryo cells: encloses fetus, prevents entry of bacteria

Amniotic fluid: supports, protects fetus from mechanical damage; absorbs urine released by fetus.

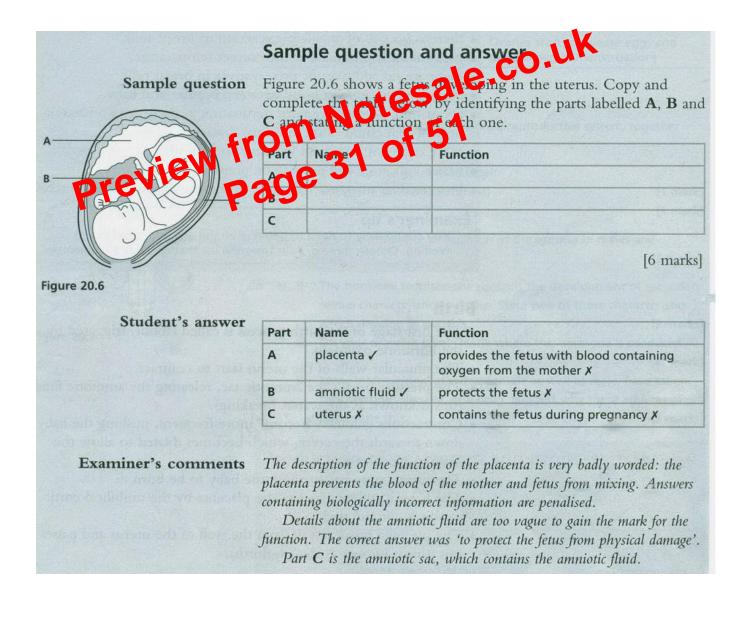
Try this



Answer

- a) i) A, umbilical cord ; B, vagina
 - ii) Tree functions from:
 - transfers O₂ from mother to fetus
 - transfers nutrients (of named nutrients) from mother to fetus
 - transfers CO₂ from fetus to mother
 - transfers wastes (or named wastes) from fetus to mother
 - allows the transfer of antibodies from mother to fetus
 - prevents mixing of the blood of mother and fetus.

iii) Helps prevent bacteria passing from mother to fetus, the blood group of mother and fetus may be different.

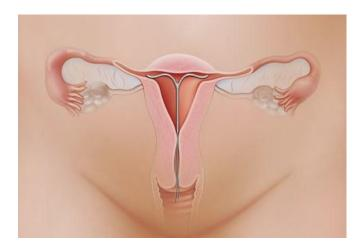


IUD

IUD stands for intrauterine device, a Tshaped piece of plastic that is placed inside the uterus by a doctor.

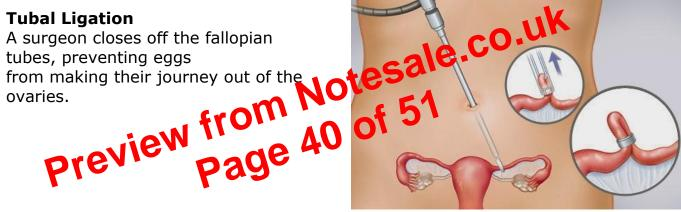
The copper IUD, ParaGard, works for as long as 12 years. The hormonal IUD, Mirena, must be replaced after 5 years. Both types make it more difficult for sperm to fertilize the egg.

Fewer than eight in 1,000 women get pregnant.



Surgical methods

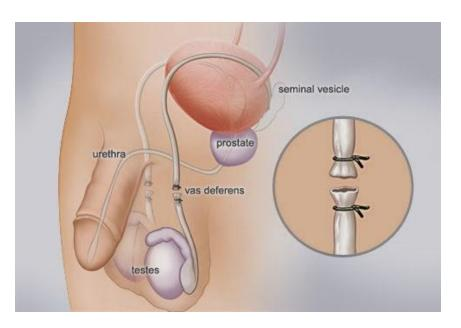
Tubal Ligation



Vasectomy

Besides condoms, a vasectomy is the only birth control option available to men. It involves surgically closing the vas deferens the tubes that carry sperm from the testes, through the reproductive system.

This prevents the release of sperm but doesn't interfere with ejaculation.



- An egg is releases from an ovary about one a moth. If it is not feritlised, the thick lining of the uterus breaks down, in menstruation.
- The menstrual cycle is controlled by the **hormones** oestrogen, progesterone, FSH and LH.
- **Birth control** helps a couple t avoid having unwanted children. There are natural, surgical, mechanical and chemical methods.
- Hormones can be used to increase fertility.
- **Gonorrhoea** and **HIV/AIDS** are infectious diseases that can be transmitted by sexual contact.

In plants

- The **flowers** are the reproductive organs. Male gametes are make inside pollen grains, produced by anthers. Female gametes are make inside ovules produced by ovaries.
- The movement of pollen from an anthen S Ostigma is called **pollination**, and may be pollin about by insects of the wind.
- After landing on a suitable stigma, a follon grain germinates and the gametes index down the stale of the ovules. Here, fertilisation takes place and a zygor bis produced. The zygote develops into an embryo, and the ovule develops into a seed. The ovary develops into the fruit, containing the seeds which contain the embryos.
- Fruits are adapted to **disperse seeds**, using animals or the wind.
- Seeds require certain condition before they will germinate.