

- Problems in updating in bulk (new phone number)
- Problems in adding incomplete data (new publisher) •
- Problems in removing group of data (all books from the publisher)

Solution:

Relational Database Management System (RDBMS)

E.g. Microsoft Access

Relational Database

- System of related tables 3
 Minimum repaybancy
- Referential integrity
- Database keys
- The ACID model (guarantee of successful transactions):
 - Atomicity ("all or nothing" rule)
 - Consistency (only valid data in)
 - Isolation (order of executed transactions)
 - Durability (committed transaction will not be lost)

Home library – table Books

	to5010		
ISBN	NO Title 3	PubID	Price
0-103-45678-9 FTO		1	25.00 zł
0713G678-9 P2	Moby Dick	3	49.00 zł
0-12-333433-3	On Liberty	1	25.00 zł
0-123-45678-0	Ulysses	2	34.00 zł
0-12-345678-9	Jane Eyre	3	49.00 zł
0-321-32132-1	Balloon	3	34.00 zł
0-55-123456-9	Main Street	3	23.00 zł
0-555-55555-9	Macbeth	2	12.00 zł
0-91-045678-5	Hamlet	2	20.00 zł
0-91-335678-7	Faerie Queen	1	15.00 zł
0-99-77777-7	King Lear	2	49.00 zł
0-99-999999-9	Emma	1	20.00 zł
1-1111-1111-1	C++	1	30.00 zł
1-22-233700-0	Visual Basic	1	25.00 zł

Home library – table Rublishers

Database Normalization Basics

- Third Normal Form (GNE) of 113
 meetre Mequire metre of the 2NF

 - remove columns that are not dependent upon primary key
- Example

{ISBN, Title, NumberOfBooks, UnitPrice, TotalValue}

where: TotalValue = NumberOfBooks*UnitPrice

Correct form:

{ISBN, Title, NumberOfBooks, UnitPrice}

Decomposition of tables Relations between data must be conserved

AulD	Aunarotes	PubID
A1	Smith Join	P1
A2 Prev P3	Smith, John	P2

Decomposition

AuID	AuName
A1	Smith, John
A2	Smith, John

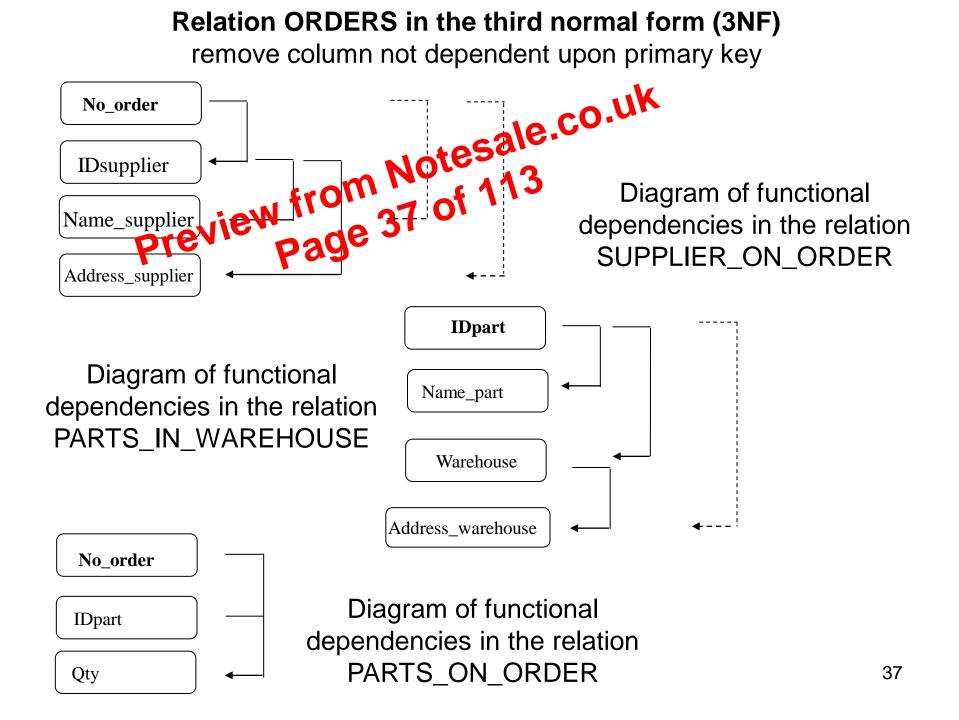
AuName	PubID
Smith, John	P1
Smith, John	P2

Display all John Smiths ullet

AulD	AuName	PubID
A1	Smith, John	P1
A1	Smith, John	P2
A2	Smith, John	P1
A2	Smith, John	P2

Example: Relation ORDERS not normalized

No_order	IDsupplier	Name_ Supplier	Address_ Supplier Wolfsburg, Rotestrasse 10 0 0 0 0 0 0 0 0 0 0 0 0 0 0 0 0 0 0	IDpart	Name_ part	Qty	Warehouse	Address_ Warehouse
001	300	VW	Wolfsburg, Rotestrasse 10	esa	Carburetor	100	5	Warszawa, Chopina 3
		- N F	rom No	f 71	Crankshaft	50	5	Warszawa, Chopina 3
	Prev	P	age 33	59	Mudguard	500	6	Warszawa, Mozarta 25
002	400	WSK	Świdnik, Kraszewskiego 5	54	Carburetor	500	5	Warszawa, Chopina 3
				32	Wheel	100	6	Warszawa, Mozarta 25
003	500	VW Polska	Antoninek, Słowackiego 2	88	Engine	15	7	Warszawa, Bacha 3
004	600	FIAT	Bielsko-Biała, Mickiewicza 25	58	Mudguard	400	6	Warszawa, Mozarta 25
				21	Alternator	50	7	Warszawa, Bacha 3
005	300	VW	Wolfsburg, Rotestrasse 10	53	Carburetor	200	5	Warszawa, Chopina 3
				57	Crankshaft	30	5	Warszawa, Chopina 3
006	300	VW	Wolfsburg, Rotestrasse 10	59	Mudguard	20	6	Warszawa, Mozarta 25



GROUP BY PUPIAGE

PubID	Number of books
1	6
2	4
3	4
4	1

Creating forms – the layout and style

Form Wizard	
Form Wizard What layout would you like for your form?	sale.co. 113
	Form Wizard
	What style would you like?
Cancel < <u>B</u> ack <u>N</u> ext > <u>F</u> inish	Access 2007 Apex Aspect Civic Concourse Equity Flow Foundry Median Metro Module

Label

Data

Finish

¥

 $\underline{N}ext >$

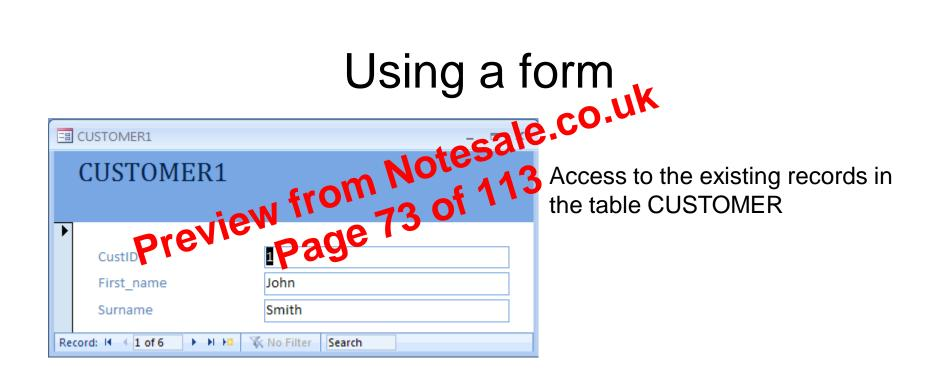
None

Northwind Office

< Back

Cancel





-8	CUSTOMER1		-	x
	CUSTOMER1			
▶				
	CustID	8		
	First_name	Mary		
	Surname	Jones		
Re	cord: I4 4 6 of 6 🕨 🕨 👫	K No Filter Search		

Input of a new record

🖽 CUSTOMER 📃 📼 🗙					
		CustID 👻	First_name 👻	Surname 🕞 🔺	
	+	1	John	Smith	
	+	2	Anne	Brown	
	+	3	Henry	Eigth	
	+	4	Michael	Cooper	
	+	7	Lara	Croft	
	+	8	Mary	Jones	
*		(New)		•	
Re	cor	d: I4 → 1 of 6	🕨 🖬 🛤 🕅 🕅 No	Filter Search	

Trust a database for the current session

1. Start Office Access 2007, and state Getting Started with Microsoft Office Access page, and refer Featured Online Templates Mick Assets of pen the Assets template.

Template Categories

Featuring

Local Templates

From Microsoft Office Online

Business

Personal

Sample

Education


Getting Started with Microsoft Office Access

New Blank Database



Blank Database

Featured Online Templates



Package, sign, and distribute

an Access 2007 database Access 2007 makes the sier and histor to sign and distribute a database Ween you create an accdb file or accde file, you can package the file, apply a digital signature to the package, and then distribute the signed package to other users.

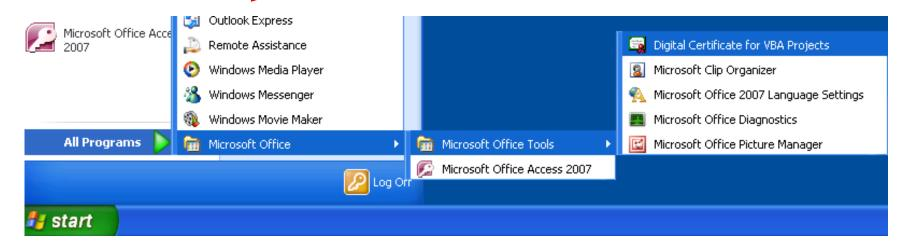
•ways to convey trust

add only one database to a package

- •signs all of the objects in your databases
- •the process also compresses the package file
- •a security certificate

Create a self-signed certificate

In Microsoft Windows, click the Start button, point to All Programs, point to Microsoft Office, point to Microsoft Office Tools, and then click Digral Certificate for VBA Projects





New workgroup administrator

Instead of continuing to use the Admin user, we will disable that domin users abilities. The reason for this is that every workgroup file has an Admin user, so using it will make our database less secure. I like to name my new workgroup administrator something like PowerAdmin. Write down the new name and PID. Store this information offsite in a secure location.

6,7. New workgroup administrator

Up to this point, the new workgroup administrator doesn't have a password. You can set up a password for this account under Tools | Security | User and Group Accounts | Change Log On Password.