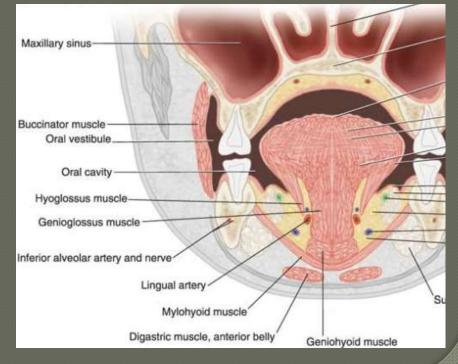
Vestibule

- Slitlike space between the cheeks and the gums Notes 35

 Communicates With the 3 of 35

 Lingual frenulum
 - exterior enrough Plagral fissure
- When the jaws are closed, communicates with the oral cavity proper behind the 3rd molar tooth on each side
 Superiorly and inferiorly
 - limited by the reflection of mucous membrane from lips and cheek onto the gums



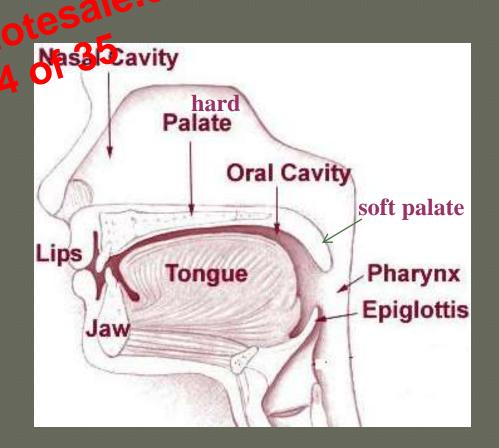


Palate

the oral cavityrom Notesale.co.uk

Hastiewiew Lies in the roof of

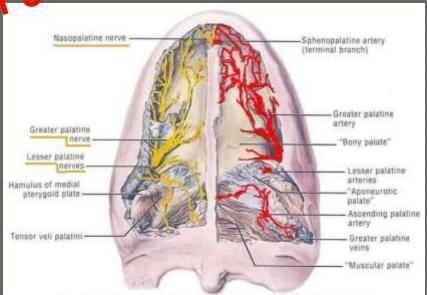
- Hard (bony) palate anteriorly
- Soft (muscular) palate posteriorly



Sensory Nerve Supply

- ☐ Mostly by the maxillary nerve through its Notes 35 brancheste Greater palatine nerve

 - Lesser palatine nerve
 - Nasopalatine nerve
- ☐ Glossopharyngeal nerve supplies the region of the soft palate



Motor Nerve Supply

- ☐ All the mustice, except tensor veli palatini, are supplied byptage
 - Pharyngeal plexus
- □ Tensor veli palatini supplied by the:
 - Nerve to medial pterygoid, a branch of the mandibular division of the trigeminal nerve

Preview from Notesale.co.uk
Preview from 35 of 35
Page 35 of 35

Thank You