Biology II – BIO 51

WELCOME TO BIOLOGY II

Course Outline

- 2.Urinary from Notesale.co.uk Preview from Notesale.co.uk Page 2 of 72 Page 2 of 72 3.Endocrine
- 4. Reproductive
- 5.Skeletal
- 6. Muscular
- 7.Lymphatic
- 8.Immunity

Organs of the Digestive System

- Accessory digestive organs
 - Connected to Alimentary Canal
 - assisted int he function of digestion

Mouth (Oral Cavity) Anatomy

Tonsils

- 1.Palatine tonsils
- 2 at back of craft avity on of side previous page 1.7-1
 - - (adenoid)- roof of

- 2.Lingual tonsil
 - back of tongue

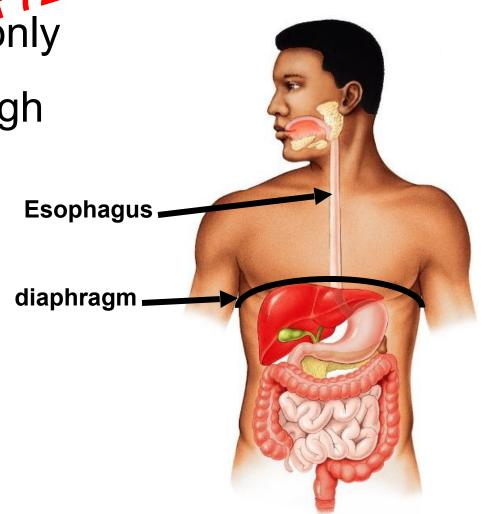
4. Tubal tonsils . at opening of auditory tubes into pharynx

^{*} serves defense function*

Esophagus

runs from pharynx to stomachuk through diaphragmotesale.
 passageway for tool only

also moves food through peristalsis(wave like contraction)



Swallowing

Buccal phase

- Voluntary Notes ale.co.uk
 Previcupaig mouth
 Food is form: Food is formed into bolus (using teeth, tongue and saliva)
 - bolus(ball of food) is forced towards pharynx by tongue(wave like movement)

Swallowing

2. Pharyngeal-esophageal alease uk

- Involuntary transport of bolus down pharynx and esophagus (smooth muscle)
- All passageways except esophagus are blocked
 - Tongue blocks off mouth
 - Epiglottis blocks larynx
 - Soft palate (uvula) blocks nasopharynx

Stomach Anatomy

- Located on left side of atel 6 minal cavity
 C-shaped organ 25 of 72
 - Food enters at cardioesophageal sphincter
 - Food empties into small intestines at pyloric sphincter

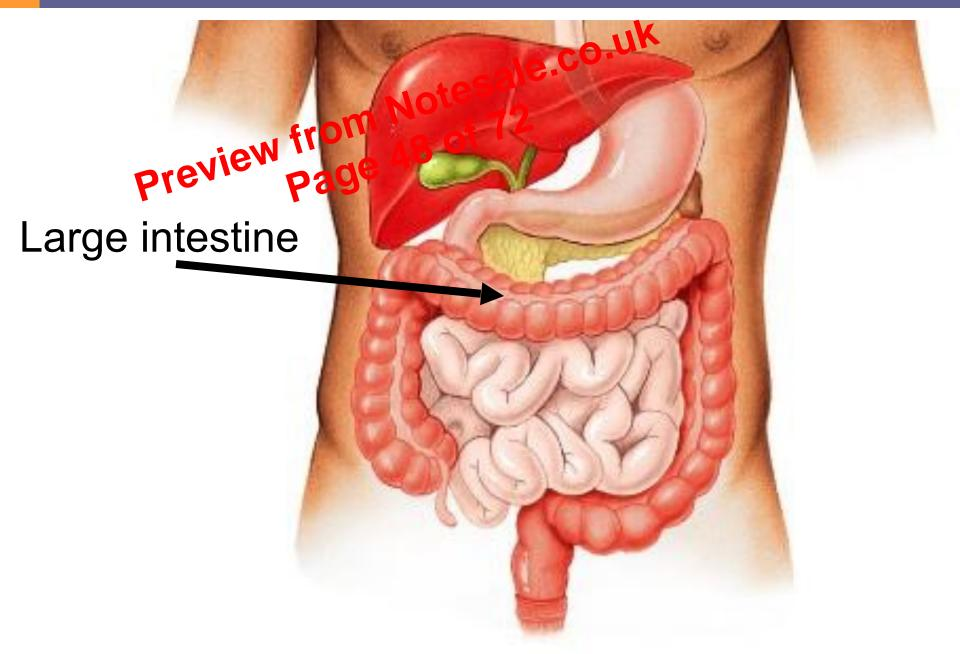
Lining of the Stomach

Contents of Gastric juice

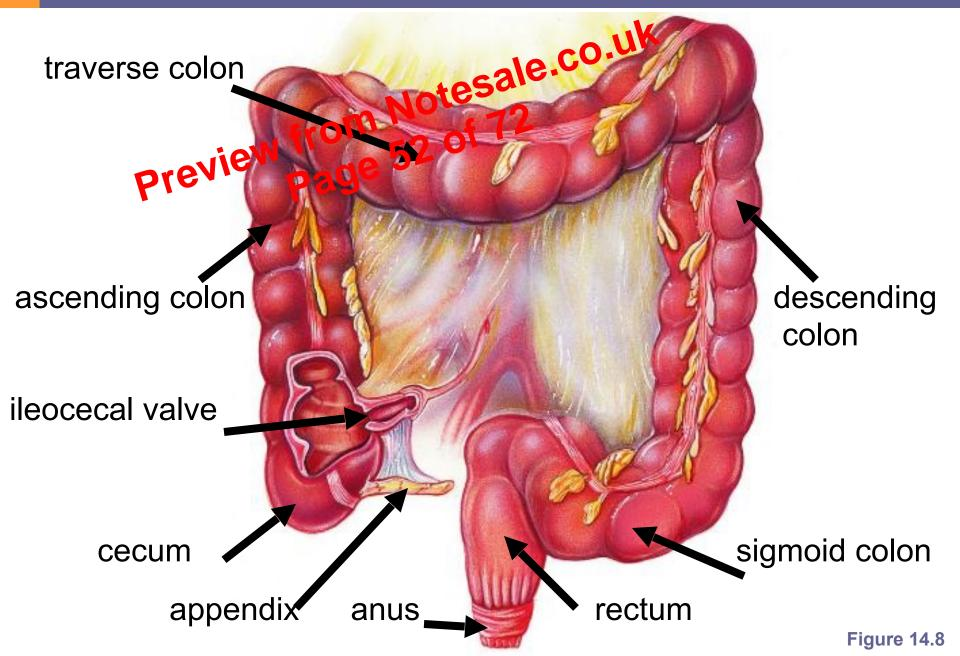
- 1. Enzymes
 2. Hydrochloric acid2 of 72
 3. Castrin (hormone that stimulates stomach to secrete hydrochloric acid)

 stomach lining also produces mucous to protect stomach wall from gastric juice(acid like substance)

Large Intestine



Large Intestine



Pancreas

