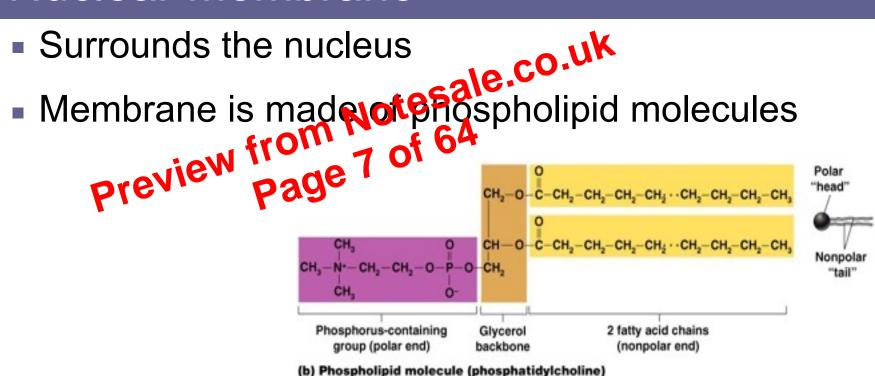
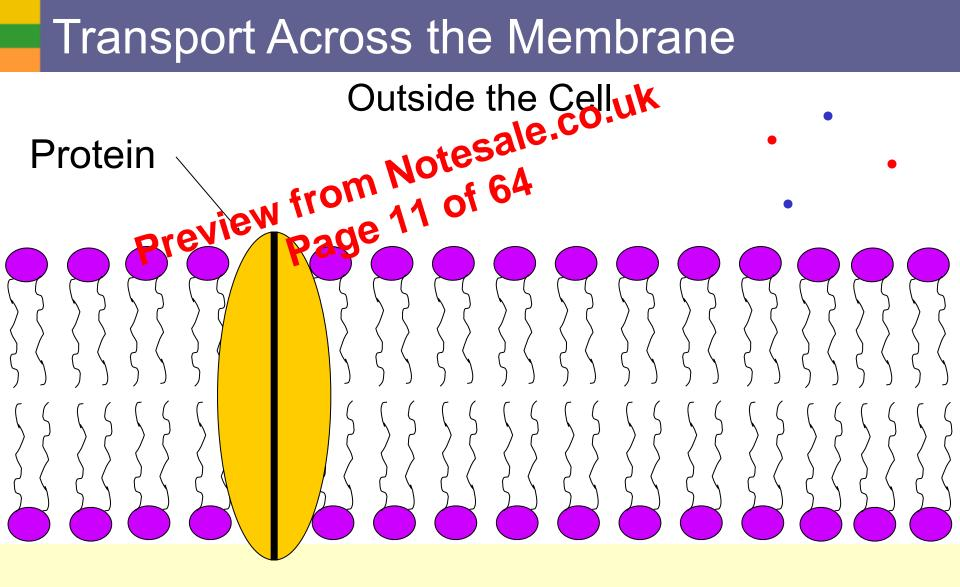
Nuclear Membrane



- Contain nuclear pores that allow for exchange of material with the rest of the cell
- Encloses a jellylike fluid called n

Transport Across the Membrane



- Insoluble in lipids
- Soluble in lipids

Inside the Cell

The Mechanism

- Cellular respiration can be broken down into 3 processes:
 1/eClayColysis occurs in the cytosol.

 - 2. The **Krebs Cycle** takes place in the matrix of the mitochondria.
 - 3. Oxidative phosphorylation via the electon transport chain is carried out on the inner mitochondrial membrane.
- without oxygen, respiration consists of two metabolic pathways: glycolysis and fermentation. Both of these occur in the cytosol

Electron Transport Chain

- Consists of a series of protein molecules embedded in the inner mitochondrial messabrane

 Here, energie (In the form of ATP) is released from
- NADH and FADH₂
- Results given by the following formulas:

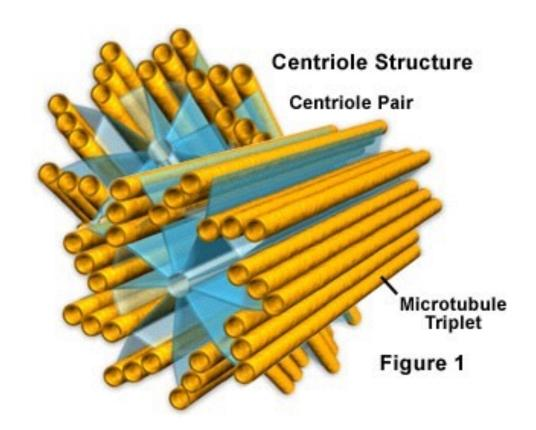
NADH + H⁺ + 3 ADP + 3 P +
$$1/2 O_2$$
 -->NAD⁺ + H_2O + 3 ATP

$$FADH_2 + 2 ADP + 2 P + 1/2 O_2 --> FAD^+ + H_2O + 2$$
ATP

Cytoplasmic Organelles

Centrioles

- ntrioles
 Rod-shaped bodies of a control of a



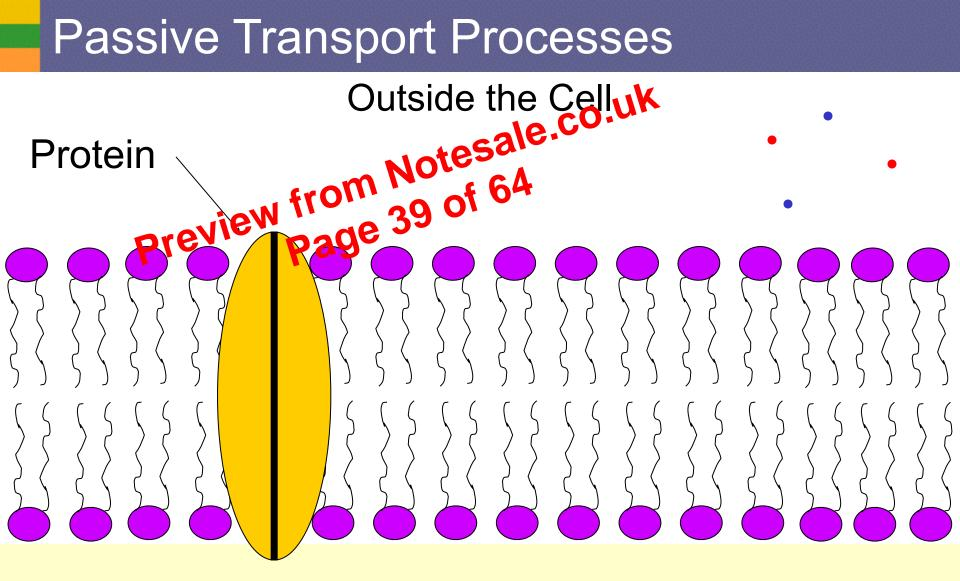
Selective Permeability

The plasma membrane allows some materials to pass in and out of the cell while excluding others are page 34 of page 34 of

Selective Permeability

- For example:
 - Nutrients can enter the cell
 - Undesirable substances are kept out

Passive Transport Processes



- Insoluble in lipids
- Soluble in lipids

Inside the Cell

Active Transport Processes

Bulk transport

- b) Endocytosis Notes ale.co.uk

 Preview 170 45 of 64

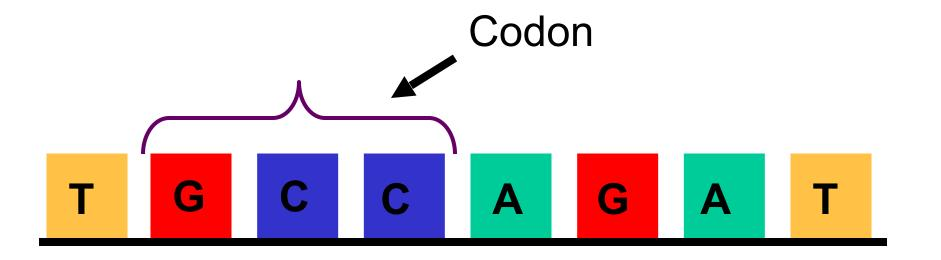
 Preview 170 45 of 64

 Preview 170 45 of 64

 Substances 277
 - Substances are engulfed into vesicle
 - Types of endocytosis
 - Phagocytosis cell eating
 - 2. Pinocytosis cell drinking

Protein Synthesis

- The segment of DNA has a code made of the nucleotide bases 55
 - Each sequence of three n codes for one amino acid



Protein Synthesis

Two major phases:

- Processe of 64
 Processe of 64

 Processe of 64

 Processe of 64

 Processe of 64

 Processe of 64

 Processe of 64

 Processe of 64

 Processe of 64

 Processe of 64

 Processe of 64

 Processe of 64

 Processe of 64

 Processe of 64

 Processe of 64

 Processe of 64

 Processe of 64

 Processe of 64

 Processe of 64

 Processe of 64

 Processe of 64

 Processe of 64

 Processe of 64

 Processe of 64

 Processe of 64

 Processe of 64

 Processe of 64

 Processe of 64

 Processe of 64

 Processe of 64

 Processe of 64

 Processe of 64

 Processe of 64

 Processe of 64

 Processe of 64

 Processe of 64

 Processe of 64

 Processe of 64

 Processe of 64

 Processe of 64

 Processe of 64

 Processe of 64

 Processe of 64

 Processe of 64

 Processe of 64

 Processe of 64

 Processe of 64

 Processe of 64

 Processe of 64

 Processe of 64

 Processe of 64

 Processe of 64

 Processe of 64

 Processe of 64

 Processe of 64

 Processe of 64

 Processe of 64

 Processe of 64

 Processe of 64

 Processe of 64

 Processe of 64

 Processe of 64

 Processe of 64

 Processe of 64

 Processe of 64

 Processe of 64

 Processe of 64

 Processe of 64

 Processe of 64

 Processe of 64

 Processe of 64

 Processe of 64

 Processe of 64

 Processe of 64

 Processe of 64

 Processe of 64

 Processe of 64

 Processe of 64

 Processe of 64

 Processe of 64

 Processe of 64

 Processe of 64

 Processe of 64

 Processe of 64

 Processe of 64

 Processe of 64

 Processe of 64

 Processe of 64

 Processe of 64

 Processe of 64

 Processe of 64

 Processe of 64

 Processe of 64

 Processe of 64

 Processe of 64

 Processe of 64

 Processe of 64

 Processe of 64

 Processe of 64

 Processe of 64

 Processe of 64

 Processe of 64

 Processe of 64

 Processe of 64

 Processe of 64

 Processe of 64

 Processe of 64

 Processe of 64

 Processe of 64

 Processe of 64

 Processe of 64

 Processe of 64

 Processe of 64

 Processe of
 - mRNA copies the info from DNA