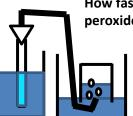
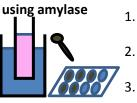
# Temperature and enzyme activity



How fast a product appears- the breakdown of hydrogen peroxide using catalase  $2H2O2 \rightarrow 2H2O + O2$ 

- Put hydrogen peroxide solution with a source of catalyse (e.g. a potato) in a water bath at a constant temp
- 2. Using upward delivery, measure amount of oxygen produced per
- 3. Adjust temp of water bath and repeat

# How fast a substrate disappears- breakdown of starch to maltose



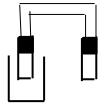
- Put starch solution containing amylase in a test tube in a water bath
- Time how long it takes starch to disappear by regularly sampling starch solution lodine solution will stop turning blue/black
- when starch is no longer present 4. Adjust temp of water bath and repeat

#### Testing a leaf for starch

- Kill leaf by dunking in boiling water to stop any chemical 1. reactions happening
- 2. Heat in water bath with ethanol to get rid of chlorophyll
- 3. Rinse leaf in cold water
- 4. Add iodine solution
- Maril be of the second If starch is present leaf will turn blue/black 5. present if leaf is photosynthesising

### Respiration rate of yeast with enzymes

Measure rate of CO2 production when changing variables such as temperature, concentration of sugar solution...



- Mix together sugar, yeast and distilled water
- 2. Attach bung with a tube leading to second test tube of water
- 3. Count how many bubbles are produced in a given period of time
- 4. Repeat with water bath at different temperatures (or change another variable)

Respiration is controlled to enzymes so as en mcreases, of respiration

# Photosynthesis xperiments

Chlorophyll, CO2 and light are all needed for photosynthesis

### The light test

- 1. Put a plant in a cupboard to grow without light
- 2. Take leaf from plant and test for starch
- 3. Will no change colour as no starch can be made as light is needed for photosynthesis

# The chlorophyll test

Use variegated leaves (only the green parts contain chlorophyll)

- Expose the leaf to sunlight 1.
- 2. Test for starch using iodine solution
- 3. Only the green bit that contained chlorophyll will turn blue/back

## The carbon dioxide test

Soda lime absorbsCO2

out of the air in the jar Leave plant in

sealed bell jar with soda lime and sunlight

Test plant for starch

3. Will not change colour as CO2 is needed for photosynthesis

